
# FCI FLT93 SERIES

# FCI FLT93® Series FlexSwitch™

Liquid Flow Switch = Air/Gas Flow Switch Liquid Level Switch - Interface Level Switch - Temperature Switch



High / low pump flow detection Relief valve and flare gas flow or leakage detection **HVAC** flow monitoring Monitoring heat exchanger and filter fouling

Seal leak and lubricant detection

Drain line flow detection

Wet/dry and sump seal detection Vapor recovery High / low level alarm and control Interface control in separation vessels High and low temperature alarm **Analyzer flow detection** 



Representantes / Distribuidores Exclusivos

Buenos Aires, Argentina Tel.: (54 - 11) 5352-2500 Email: info@dastecsrl.com.ar Web: www.dastecsrl.com.ar





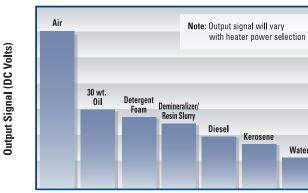
# FLT93<sup>®</sup> Series **Features**

- **Dual trip points and relays**
- SIL2 rated, ultra reliable
- 3 year warranty
- Ex agency approvals on complete instrument - FM, FMc, ATEX, IECEx and more
- Small lines to largest diameter pipes
- Designed for rugged, industrial installations
- Apply in fluids to 850 °F [454 °C]
- Advanced, reliable surface mount electronics
- No moving parts to foul, clog or maintain
- All welded elements
- Easy to install and set-up
- Highly sensitive and accurate
- Threaded, flanged, packing gland installation
- Integral or remote mounted electronics with choice of enclosures
- Field selectable AC and DC power

# The FLT93 Series with FlexSwitch Technology

FCI's FLT93 Series are the most popularly installed heavy duty thermal dispersion flow and level switches in the world. The reasons are simple; FLT93s were developed from more than 40 years of flow and level switch engineering and application experience to deliver the most reliable, repeatable, rugged and longest life industrial grade switch products found anywhere.

# Typical Level and Interface Output Signals



Water

critical process and plant applications. You will find FLT93 the most preferred solution in oil and gas upstream and downstream applications; wastewater treatment; chemical operations; power plants, including nuclear power; food and beverage; refineries; mining; metals; manufacturing and more. Whether your application is for flow, level, flow + temperature or level + temperature, there is an FLT93 configuration to meet your needs.

FLT93s are found in continuous operation in the most demanding and

### **Standardization**

This sensing and switching breakthrough is achieved in the FLT93 Series switches by combining a new, highly accurate, all-welded sensing element with an advanced, user-friendly FlexSwitch control circuit.

**Sensing Element.** Two standard sensing element configurations are available to meet your most demanding application requirements. The FLT93 S is designed for use in standard heavy industrial applications and in applications with high velocity liquid setpoint requirements; the FLT93 F is designed for fast response gas applications. Both sensing elements can be supplied in either standard (-40 °F to 350 °F [-40 °C to 177 °C]) or medium (-100 °F to 500 °F [-73 °C to 260 °C]) temperature configurations. The FLT93 S is also available in a high temperature (-100 °F to 850 °F [-73 °C to 454 °C]) configuration.

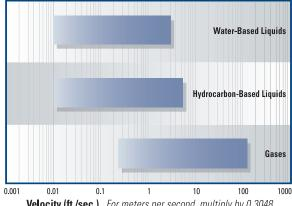
**Control Circuit.** One standardized, field-configurable FlexSwitch control circuit satisfies virtually any combination of application requirements. The FlexSwitch technology can be packaged to meet most integral or remote configurations.

# **Precise Performance Accuracy**

Leveraged from FCI's field-proven thermal dispersion experience, the unique sensor technology of the FLT93 Series switches, combined with FlexSwitch temperature compensation circuitry, introduces unparalleled performance capabilities:

- Exclusive flow accuracy as precise as ±2% of the setpoint velocity over a ±50 °F [± 28 °C] temperature range; repeatability of ±0.5% reading
- Level resolution of  $\pm 0.1$  inch [ $\pm 2.5$  mm]; repeatability of  $\pm 0.05$  inch [ $\pm 1.3$  mm]
- Standard temperature accuracy  $\pm 2.0$  °F [ $\pm 1$  °C]; repeatability  $\pm 1.0$  °F [±0.6°C]; improved temperature accuracy is available with factory calibration

### Flow Ranges for FLT93 S, FLT93 F, FLT93 C



Velocity (ft./sec.) For meters per second, multiply by 0.3048

# **Integrated Technologies / Advanced Circuitry**

FCI's fail-safe, dual alarm (SPDT) control circuit provides the FLT93 Series switches with unmatched field flexibility and user-friendliness. The FlexSwitch control circuit also provides the exclusive advantage of one switch that offers the following field-selectable features.

- Dual, independent SPDT relays for these alarm combinations:
  - Flow rate and temperature
  - High flow and low flow
  - Point level and temperature
  - Flow rate and low liquid level
  - Three-phase level interface
  - Fail-safe flow, level, or temperature
- One DPDT relay for single alarm of flow rate, liquid level or temperature is optionally selectable

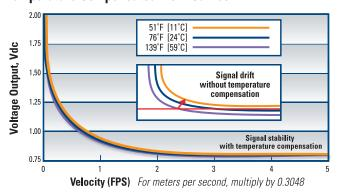
# **Accuracy and Temperature Compensation**

FLT93 Series switches are "precision temperature compensated" to insure the accuracy of factory and field set alarms when installed in dynamic process applications. Accuracy combined with temperature compensation results in:

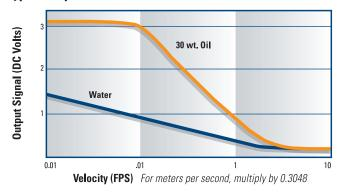
- Preventing false alarms or alarm failure
- Maximizing operator and process safety
- Having the option to set alarms within a narrow set point range

The following graphs illustrate how "temperature compensated" flow switches will not experience signal drift during temperature changes. Whereas a "non-temperature compensated" flow switch experiences signal drift (as indicated by the red arrow) causing alarm failure.

### **Temperature Compensated Flow Curves**



### **Typical Liquid Flow Curves**





# FLT93 S and FLT93 F Insertion FlexSwitch

### **Sensing Element Feature Highlights**

- No moving parts
- All welded design
- All 316L stainless steel, Hastelloy, or exotic materials

### FLT93S

- Designed for heavy industrial environments
- High liquid flow rate sensitivity
- High temperature service
- Retractable packing glands
- All liquids and gases

### FLT93F

- Air or gas applications
- Faster response
- Small process connection

### **Control Circuit Feature Highlights**

- Temperature compensation
- Analog output voltage for flow and temperature
- Calibration mode switch to simulate alarm setpoint
- Fail-safe setup
- Dual alarm, each with SPDT relay (DPDT optional)
- Field selected input power



# FLT93 C Sanitary Insertion FlexSwitch

Delivering the same field-tested performance and reliability as the FLT93S and F, The FLT93C is built to comply with the stringent 3A Sanitary and general sanitary requirements of the food, beverage, pharmaceutical and chemical industries.

The instrument's no moving parts design makes it ideal for monitoring the flow of syrups, fillings and other viscous media and product slurries. The FLT93 C is suitable for both clean-in-place and steam-in-place applications.

### **Control Circuit Feature Highlights**

Refer to FLT93 F and FLT93 S above

### **Common Applications**

Pump protection

monitoring

- Additive verification
  - Gas/steam injection
- Analyzer flow monitoring
- Syrup flow monitoring
- Low flow detection
- Level / interface

# **Application Flexibility**

Easy "field" or "factory preset" configurations. FlexSwitch circuit features are easily enabled and can be selected either in-situ or factory preset. Selections include the following:

# Field Selectable Feature

# Input Power

### Advantage/Benefit

Select AC or DC; maximizes voltage source flexibility and emergency power apprations

operations

Application/Heater
Power Selection Jumpers

Optimizes signal level or best configuration for changing application conditions

Relay Configuration and Logic Jumpers

Enables easy field selection of SPDT or DPDT configurations and relay energization modes

Calibrate/Operate Mode

Selects field verification, pre-check, calibration or general operation modes

# **Maximized Instrument Life**

Simple reconfiguration allows the instrument to be further utilized in new service applications or easily adjusted as specific application requirements change.

# Simple, Accurate, Field Set Alarms

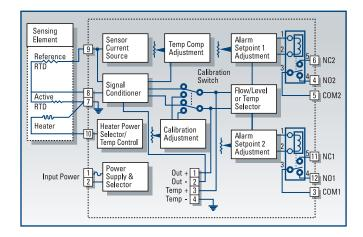
Field calibrations and setpoint adjustments are easily performed. Voltage readings at critical setpoint values can easily be recorded for reference purposes or for optimized monitoring.

# **Field Selectable Input Power**

The FLT93 Series' FlexSwitch circuit is field configurable for compatibility with the most common electrical power. Selection of 24 Vdc, 115 Vac or 230 Vac by simple jumper selection is a standard feature.

# **Operation Verification and / or Pre-Check**

Alarm setpoint and fail-safe verification is easily performed before installation or in-situ. The dual alarms are field-configured to fail-safe when used exclusively for flow rate, liquid level, or temperature alarm. Resulting from FCI's historically proven durability, pre-check capability and fail-safe operation, operators will be protected from any unforeseen failure. This combination of features gives the FLT Series unrivaled reliability. Setpoints may be configured to provide failure information of sensing element assembly as well as control circuit electronic failure.





# FLT93 L In-Line FlexSwitch

### **Sensing Element Feature Highlights**

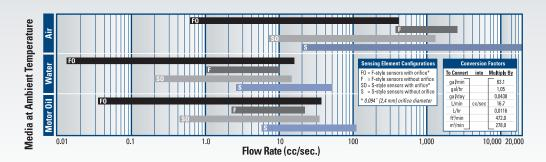
- Ideal for extremely low flow (down to .015 cc/sec)
- 316L stainless steel or Hastelloy C-276 wetted parts, all welded
- Process temperatures to 500 °F [260 °C]
- Process pressures to 2350 psig [162 bar(g)]
- Temperature compensation results in accurate and stable setpoints and output signals

### **Control Circuit Feature Highlights**

Refer to FLT93 F and FLT93 S on previous page

### **Common Applications**

- Chemical additive verification
- Coolant and lubrication seal leakage
- Lube flow detection
- Seal water flow
- Analyzer flow detector
- Air flow purge monitoring
- Spray nozzle monitoring



# **FLT93 Series General Specifications**

## **Application**

Flow rate and/or level/interface and temperature sensing in liquid, gas and slurry applications

# **Sensing Elements**

### Process Connection

### Models S and F

3/4 inch male NPT standard; optional 1 inch BSP, 1 inch male NPT, 3/4 inch Male NPT (FLT93 F only); flanges, spool pieces, sanitary fittings or retractable sensing element optional

### Model L

1" male NPT or 3/4" female NPT, both ends with orifice; flanges optional

### Model C

Sanitary flange

### Insertion Length

### Models S and F

Available in standard lengths of 1.2  $^{\prime\prime}$  [30 mm], 2  $^{\prime\prime}$  [51 mm], 4  $^{\prime\prime}$  [102 mm], 6  $^{\prime\prime}$  [152 mm], 9  $^{\prime\prime}$  [229 mm], 12  $^{\prime\prime}$  [305 mm], 18  $^{\prime\prime}$  [457 mm] and custom-specified lengths

### Model L

3.375 " [86 mm] in-line body length

Model C Please see chart on outline dimensional

### Sensing Element

### Models S and F

All wetted surfaces are 316L stainless steel with all-welded construction; Hastelloy C, Monel 400, electro-polished stainless steel and titanium (FLT93 S only) are optionally available; other spray coatings are available on special request (i.e., tantalum, chromium carbide)

### Model L

All wetted surfaces are 316L stainless steel with all-welded construction; Hastelloy C, Monel 400 and titanium are optionally available

### **Model C**

All wetted surfaces are 316L stainless steel with all-welded construction electro-polished to 20 Ra

### Operating Temperature Sensing Element

### All Models

Standard temperature configuration: -40 °F to 350 °F [-40 °C to 177 °C]; Medium temperature configuration: -100 °F to 500 °F [-73 °C to 260 °C]

### **Model S Only**

High temperature configuration: -100 °F to 850 °F [-73 °C to 454 °C]

### Operating Pressure \*

### Models S, F and L

2350 psig [162 bar(g)] maximum at 500 °F [260 °C] 1450 psig [100 bar(g)] maximum at 850 °F [454 °C]

### **Model C**

1500 psig [103 bar(g)] maximum

\* Proof pressure rating typically 4X to 5X operating pressure; contact FCl for specifications by process connection type

Higher ratings available with special construction and test certification

# **Electronics/Transmitter**

### Relay Rating

Standard: Dual SPDT or single DPDT; field configurable 6 amp resistive at 115 Vac, 240 Vac or 24 Vdc

Optional: Dual hermetically sealed relays; MIL-SPEC grade; 2A at 28 Vdc, 0.5 A at 115 Vac resistive

### **■** Control Circuit

Standard: Plug-in, socket mounted with dual alarm/trip epoxy sealed relays Optional: Rack-mount configuration (card cage or enclosure not included)

### Output Signal

Analog DC voltage related to flow or level/interface signal and proportional to temperature, standard

### ■ Input Power\*

Field selectable, changeable

AC: 108 Vac - 132 Vac, 50 Hz - 60 Hz; 13 watts, 100 mA maximum AC: 216 Vac - 240 Vac, 50 Hz - 60 Hz; 14 watts, 50 mA maximum AC: 18 Vac - 28 Vac, 50 Hz - 60 Hz; 7 watts, 230 mA maximum

DC:  $21 \, \text{Vdc} - 30 \, \text{Vdc}$ ; 7 watts,  $230 \, \text{mA}$  maximum

Special order for 100 Vac and 200 Vac mains systems also available; contact FCI

AC: 93 Vac - 115 Vac; 13 watts, 100 mA maximum AC: 184 Vac - 226 Vac; 14 watts, 50 mA maximum

Power "ON" indicated by amber colored LED on circuit board

\* Effective with advanced surface mount electronics, shipping mid-2012

### Heater Power

Field or factory selected to optimize switching performance and rangeability and selectable for specific fluid service requirements; 7 watts power consumption, 230 mA maximum

Typical Service	Sensing Element	Power (W)
Gas or Air	S-Style	0.75
	F-Style	0.25
Liquids	S-Style	3.0

The above typical service power selections are for reference only; depending on application requirements, surface temperature rating requirements, and rangeability expectations, alternate power selections may be recommended; other intermediate power selections can be made; consult installation manual for recommendations in your service

### Operating Temperature

-40 °F to 140 °F [-40 °C to 60 °C]

### ■ Electrical Enclosure

Standard Aluminum, polyester painted, single 1 " NPT conduit port; NEMA 4X/IP66, Ex approved (see agency approvals); local enclosure Order Code C

Optional 316 Stainless steel, single 1" NPT conduit port; NEMA 4X/ IP66, Ex approved (see agency approvals); local enclosure Order Code E

Optional Aluminum, polyester painted, dual 3/4" NPT conduit ports; NEMA 4X/IP66, Ex approved (see agency approvals); for local

enclosure, order Code D

[Specifications continued on next page]

# **FLT93 Series General Specifications Cont'd**

### For Flow Service

### Setpoint Range

### Model S

### **Water-based Liquids**

0.01 FPS to 0.5 FPS [0,003 MPS to 0,152 MPS] with 0.75 watt heater; 0.01 FPS to 3.0 FPS [0,003 MPS to 0,9 MPS] with 3.0 watt heater

### **Hydrocarbon-based Liquids**

0.01 FPS to 1.0 FPS [0,003 MPS to 0,3 MPS] with 0.75 watt heater; 0.01 FPS to 5.0 FPS with [0,003 MPS to 1,5 MPS] with 3.0 watt heater

### Air/Gas

0.25 SFPS to 120 SFPS [0.08 NMPS to 37 nmps] with 0.75 watt heater at standard conditions; 70 °F [21,1 °C], 14.7 psia [1,013 bar(g)]

### Other Fluids

Contact the factory for approximate rangeability

### Model F

### Air/Gas

0.25 SFPS to 120 SFPS [0,08 NMPS to 37 NMPS] 0.75 watt heater at standard conditions;  $70 \,^{\circ}$ F [21,1  $\,^{\circ}$ C], 14.7 psig [1,013 bar(g)]

### Model L

### **Water-based Liquids**

0.015 cc/sec to 50 cc/sec

### **Hydrocarbon-based Liquids**

0.033 cc/sec to 110 cc/sec

### Air/Gas

0.6 cc/sec to 20,000 cc/sec

### Model C

### **Water-based Liquids**

0.01 FPS to 3.0 FPS [0,003 MPS to 0,9 MPS]

### Syrup

To 5.0 FPS [0,0003 MPS to 1,5 mps]

### Air/Gas

0.25 SFPS to 120 SFPS [0,08 NMPS to 36,6 NMPS]

### ■ Factory Calibrated Switch Point Accuracy

Any flow rate within the instrument flow range may be selected as a setpoint alarm; a factory-calibrated setpoint adjustment may be optimally preset with accuracy of  $\pm 2\%$  of setpoint velocity over an operating temperature range of  $\pm 50$  °F [ $\pm 28$  °C]

### Monitoring Accuracy

Based on a measured output voltage over the entire flow range, an operating temperature range of  $\pm 50$  °F [ $\pm 28$  °C], and an operating pressure range of  $\pm 100$  psig [ $\pm 7$  bar(g)]

### Liquids

±5% reading or ±0.04 SFPS [±0,012 NMPS], whichever is larger

### Gases

±5% reading or ±2 SFPS [±0,61 NMPS], whichever is larger

### Repeatability

±0.5% reading

### For Level / Interface Service

### Accuracy

**Model S:**  $\pm 0.25$ " [ $\pm 6,4$  mm] **Model F:**  $\pm 0.1$ " [ $\pm 2,5$  mm]

### Repeatability

**Model S:** ±0.125" [±3,2 mm] **Model F:** ±0.05" [±1,3 mm]

# **For Temperature Service**

### Accuracy

 $\pm 2.0$  °F [ $\pm 1$  °C] with field setpoint adjustment; monitoring accuracy  $\pm 3.5$  °F [ $\pm 2$  °C] with standard curve fit output voltage operation across the selected instrument temperature range; higher accuracy available with factory calibrations

### Repeatability

±1.0°F[±0.6°C]

The above accuracy is based on liquid or slurry service and in gas service with a minimum 1 SFPS [0,3 NMPS] velocity past the sensing element or with the heater deactivated for temperature sensing service only

- **MTBF**: 190 years
- SIL: SIL 2 compliant, safe failure fraction (SFF) 82% to 84%

# Factory Application-Specific Set-up and Setpoint Calibration

Standard instrument factory default setting, unless otherwise selected at order entry, will be as follows:

- 115 Vac input power for all FM Approved units; 230 Vac for all other agency approval units
- Dual SPDT alarms set for:

**Alarm No. 1:** Preset for flow or level and to de-energize with decreasing conditions

*Alarm No. 2*: Preset to de-energize for increasing temperature at 10 °F [5 °C] below the maximum instrument process temperature

- Heater power at 0.25 watt on Model F or 0.75 watt on Model S
- Calibration switch set at "operate"

Factory calibration including set-up for specific service, process fluid and alarm conditions optionally available; contact factory for fluid handling capabilities

# **Agency Approvals**







	FLT93 F	FLT93 S	FLT93 L	FLT93 C
FM	•	•	•	
FMc		-	•	
ATEX			-	
IECEx			-	
CE Marking		•	•	
CRN		•	•	
PED			•	
Inmetro	Pending, contact FCI			]

**FM, FMc** XP, Class I, Division 1, Groups B, C, D

DIP, Class II/III, Division 1, Groups E, F, G

T4, Ta=60 °C; T3A, Ta=60 °C

**ATEX** II 2 G Ex d IIC T6...T1

II 2 D Ex tD A21 IP66 T85 °C...T355 °C

**IECEx** Ex d IIC T6 or T5

Tamb (Housing) = -40 °C to 40 °C, T6 Tamb (Housing) = -40 °C to 60 °C, T5 Tp (Sensing Element) = -40 °C to 177 °C

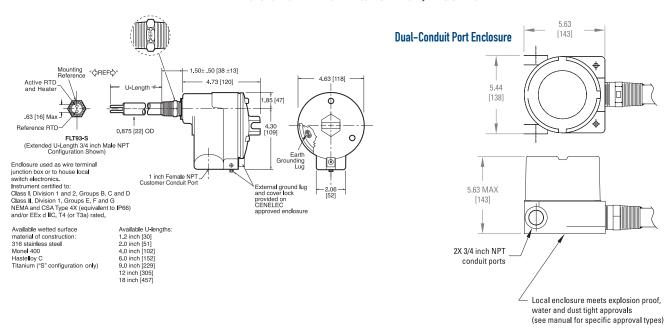
**ROHS** Compliant

# **Approximate Shipping Weight and Warranty**

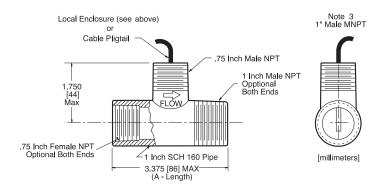
**Integral:** 8 lb [3,6 kg]; **Remote:** 13 lb [5,9 kg] With stainless steel enclosure, add 4 lb [1,8 kg]

Warranty: Three (3) years

# FLT93 S and FLT93 F FlexSwitch. Insertion



# FLT93 L FlexSwitch. In-line

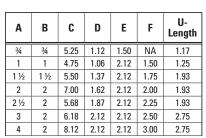


### Notes:

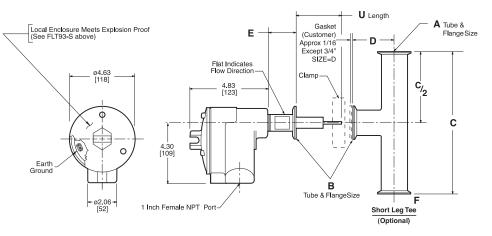
- For best performance, the sensing element should be installed into a vertical section of pipe. Liquids should flow up through the sensing element and gases should flow down through the sensing element.
- The time response of the F-style sensors is faster than the S-style sensors. However, the S-style sensors can withstand higher fluid forces (drag) than the F-style sensors.
- Refer to the FlexSwitch product brochure (Doc. No. 02MK011288) for additional information and complete specifications.
- Use the Model FLT93L Ordering Information Sheet (OIS Doc. No. 01SA011426) to configure the complete instrument part number.
- Sensing element A-length is 12.0 inches (305 mm) if flanges are specified for the process connection.

Other end connections available.

# FLT93 C FlexSwitch, Sanitary Insertion



To convert to millimeters, multiply by 25.4



# Other FCI Flow and Level Switch Solutions



### Nuclear Safety Rated FLT93

Model FLT93 - Nuclear is a safety qualified version of the FLT93 for installations in nuclear power plant applications. Contact FCI for the latest version of Data Sheet #02MK011470, or visit the nuclear applications section of FCI's website to download literature.



### Multi-Point Level FLT93 M

Model FLT93 M is a multi-point level detection instrument. Up to eight (8) sense points are mounted on a single immersible element. Contact FCI for more information.



### Analyzer and Sampling System Flow Monitor FS10 A

Model FS10 A is a compact all-digital flow switch/monitor specifically designed for analyzer systems. Simple thread-in installation to standard tube tee or SP76 block. Contact FCI for the latest version of Data Sheet #02MK011533, or visit the flow switch products section of FCI's website to download literature.

# FCI's World Class Calibration Ensures Installed Accuracy

All FCI products are tested and calibrated to rigorous standards to ensure you get the instrument that does the job you specified. To design and produce the highest quality flow instrumentation, FCI operates a world-class, fully NIST traceable flow calibration laboratory that is certified to meet such stringent standards as MIL-STD 45662A and ANSI/NCSL Z-540.







More than 18 precision flow stands to match NIST traceable fluids, process conditions, flow rates and line sizes specified in your application.

# FLUID COMPONENTS ® INTERNATIONAL LLC

# Locally Represented By:



### Representantes / Distribuidores Exclusivos

Buenos Aires, Argentina Tel.: (54 - 11) 5352-2500 Email: info@dastecsrl.com.ar Web: www.dastecsrl.com.ar

### Visit FCI online at www.FluidComponents.com | FCI is ISO 9001 and AS9100 Certified

### **FCI World Headquarters**

1755 La Costa Meadows Drive | San Marcos, California 92078 USA **Phone:** 760-744-6950 **Toll Free (US):** 800-854-1993 **Fax:** 760-736-6250

### **FCI Europe**

Persephonestraat 3-01 | 5047 TT Tilburg, The Netherlands | **Phone:** 31-13-5159989 **Fax:** 31-13-5799036

### FCI Measurement and Control Technology (Beijing) Co., LTD | www.fluidcomponents.cn

Room 107, Xianfeng Building II, No.7 Kaituo Road, Shangdi IT Industry Base, Haidian District | Beijing 100085, P. R. China

**Phone:** 86-10-82782381 **Fax:** 86-10-58851152



0512 0K Doc. No. 02MK011288 T